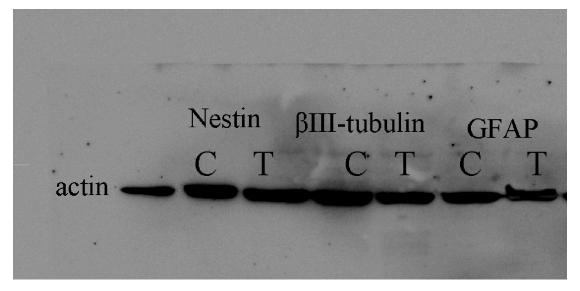
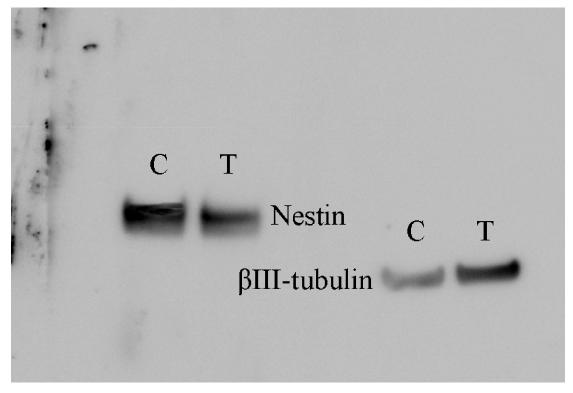
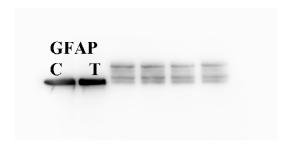
## 1. The uncropped blots of Fig.2b



 $\beta$ -actin for Fig.2b

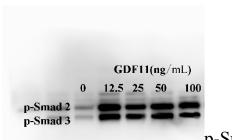


Nestin and  $\beta$  III-tubulin for Fig.2b

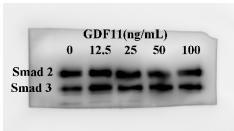


GFAP for Fig.2b

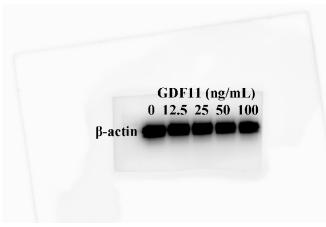
## 2. The uncropped blots of Fig.4



p-Smad2/3 for Fig.4a



Smad2/3 for Fig.4a




β-actin for Fig.4a



## p-creb for Fig.4b



Creb for Fig.4b



GAPDH for Fig.4b



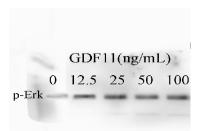
p-p38 for Fig.4c



p38 for Fig.4c



GAPDH for Fig.4c



p-Erk1/2 for Fig.4d



Erk1/2 for Fig.4d



GAPDH for Fig.4d